

Product Support Bulletin 2011-012

245 W. Forest Hill Avenue Oak Creek, WI 53154

Contact: Travis Dittberner, Service Manager - Phone: 800-445-9258 - Fax: 414-766-2260

Maintenance of Way ~ Work Equipment Bulletin

DATE:	July 27th, 2011	
SUBJECT:	FX2N-48MT PLC Base Module (Nordco P/N 5121046) discontinued by manufacturer	
RATING:	DIRECTIVE (Action is required)	ALERT (Potential Problem)
	x INFORMATION (Action is optional)	PRODUCT IMPROVEMENT (Enhance Product)
MACHINE MODEL(S):	Tripp Models A, B, C, and D CX Hammer Model C Hammer w/PLC BAAM Anchor Applicator Curve Gang Spiker Models A and B Vossloh Clip Applicator (NVCAR) Models A and B Vossloh Clip Applicator Rebuild (NVCAR-RBUG) Production Screw Spiker	

SERIAL

NUMBER(S): Tripp: S/N 760125 through 760405

CX Hammer: S/N 410500 through 410970 Model C Hammer w/PLC: S/N 410400-410499

BAAM Anchor Applicator: S/N 690025-690085, S/N 690088-680089

CGS Spikers: S/N 480025 through 480109

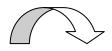
Vossloh Clip Applicator (NVCAR) Model A: S/N450009RB-UG Vossloh Clip Applicator (NVCAR) Model B: S/N140300-140314 Production Screw Spiker: S/N 400100RB-UG through 400110RB-UG

SUMMARY: The manufacturer has discontinued production of the FX2N-48MT Programmable

Logic Controller base module (Nordco P/N 5121046) and replaced it with the

FX3U-48MT PLC module.

Page 1 of 4
Please Turn the Page



OPERATIONAL

IMPACT:

None unless the PLC unit goes bad. Repair/wear items such as battery, memory (EEPROM) and pot cards used inside the FX2N PLC base module are still available for purchase. Please note that these parts cannot be used in the replacement FX3U PLC.

This product discontinuation <u>does not apply</u> to the PLC extension modules (shown on the right side of drawings on pages 3 and 4).

ACTION:

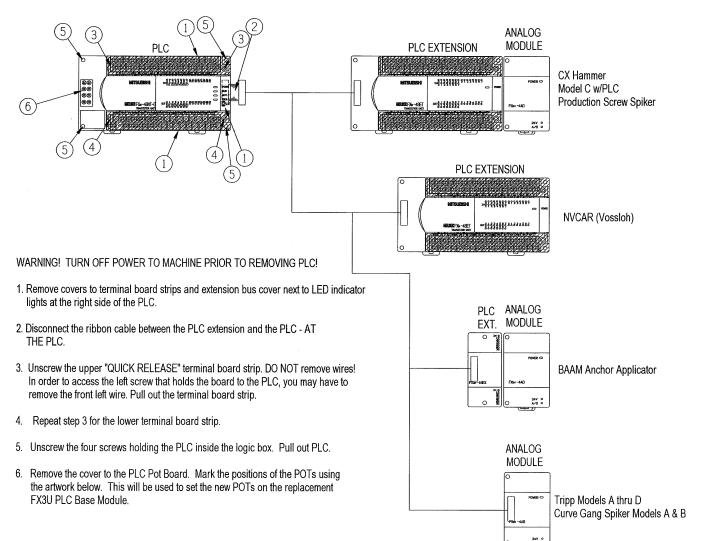
If your FX2N-48MT PLC base module goes bad you need to purchase Nordco Kit P/N 98760089, which includes the new FX3U PLC complete with battery, memory and pot cards, and installation instructions.

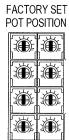
You <u>MUST</u> provide the Machine Make, Model, S/N, and the part number on the decal located on the face of the EEPROM inside your old FX2N PLC base module. This allows us to provide the correct programming for your machine.


Allow 30 minutes for changeout of the PLC.

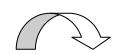
WARRANTY: None

PLC REMOVAL









PLC INSTALLATION

